IoT-Enabled ECOPOWER® Ultra High-Efficiency Toilet Flush Valve, 1.0 GPF

FEATURES

- 1.0 GPF
- Wireless Communication
- Connects seamlessly with Georgia-Pacific's (GP) KOLO™ Smart Monitoring System and through an API to facilities monitoring platforms
- Service agreement with GP required to enable IoT or Smart Features
- ECOPOWER flush valve's operation is independent of its IoT capability
- Some of the loT-enabled Smart Features include: failure detection, usage, water consumption, and battery/capacitor charge Self-powered hydroelectric flush valve system

- No minimum daily usage requirement Durable chrome plated body with tamper-proof screws and solid bronze valve body
- Self-cleaning piston valve with 360° filter screen
- Neutral rough-in and adjustable tail piece connection
- True mechanical flush override Smart sensor with self-adjusting detection range
- 6-second detection time to prevent ghost flushing For toilet with 1-1/2" top spud inlet using 24" vacuum breaker tube
- Exposed flush valve with 1" angle stop and 1-1/2" vacuum breaker set
- Contributes to earning credits in LEED®
- Protects trap seal with a maintenance flush if not used in a 24 hour period
- Additional product benefits and features are available by contacting TOTO IoT/Smart Products Experts (or Division) or a TOTO sales representative

MODELS

☐ TET6UAi232#CP

- TET6UAi2#CP (1.0 gpf flush valve)
- VBXX32#CP (1-1/2" vacuum breaker tube, 1" angle stop)
- THP3291#CP (24" Long 1-1/2" Chrome plated vacuum breaker tube)

COLORS/FINISHES

#CP Polished Chrome

OPTIONAL ACCESSORIES

• Z-4000-J - Adapter for ground joint angle stops

CODES/STANDARDS

- Meets or exceeds ASSE 1037/ASME A112.1037/CSA B125.37
- FCC compliant to Part 15
- Certifications: IAPMO(cUPC), EPA WaterSense, State of Massachusetts, and others
- Code Compliance: UPC, IPC, NSPC, NPC Canada, and
- Complies with CA Title 20 regulations and CalGreen
- ADA compliant
- Complies with CA Prop 65 warning requirements









Piston Valve

PRODUCT SPECIFICATION

TOTO® Model No.

Product shall be 1.0 GPF. Product shall be an automatic infrared sensor-activated, toilet flush valve desgined to pair with 24" vacuum breakers. Product shall use hydropower, ECOPOWER flush valve system. Product shall have durable chrome plated body with tamperproof screws and solid bronze valve body. Product shall have smart sensor with self-adjusting detection range. Product shall have neutral rough-in and adjustable tail piece connection. Product shall have smart sensor with self-adjusting detection range. Product shall have true mechanical flush override. Product shall have 6-second detection time to prevent ghost flushing. Product shall have piston with debris screen and solenoid with selfcleaning mechanism. Product shall be ADA compliant.









IoT-Enabled ECOPOWER® Ultra High-Efficiency Toilet Flush Valve, 1.0 GPF

SPECIFICATIONS

Material Power supply Sensor detection time

Sensor detection range

Discharge quantity

Operating temperature

Water Source

Water supply pressure

Water supply connection

Warranty

Bronze casting **ECOPOWER** Factory setting at six

Self-adjusting to environment

3.8 lpf

Tap water

Min: 35 psi (flowing) Max: 125 psi (static)

Three year limited

(6) seconds minimum

Preset to 1.0 apf/

32°-104°F (0°-40°C)

(Municipal Supply only)

1" NPT

*Water pressures over 80 psi are not recommended for most plumbing fixtures. Check your local plumbing code for details.

INSTALLATION NOTES

For commercial applications only.

Warning: Failure to properly adjust angle stop to the appropriate level can potentially cause property damage.

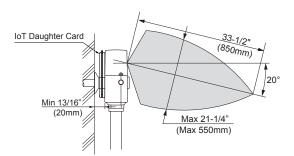
For detailed installation instructions, please refer to the installation manual.

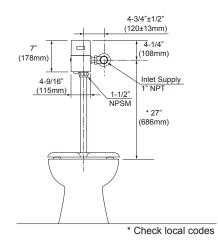
Max flow rate to be used with TET6UAi2 _____: 1.0 gpf

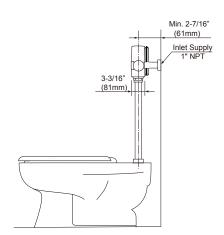
Confirm with local codes and standards for floor drain requirement. Adjust control stop for proper flow rate to the fixture.

A minimum of 13/16" (20mm) clearance between the back of the flush valve and the wall is required for IoT daughter card installation. Please refer to the diagram below.

PRODUCT DIMENSIONS







TOTO

These dimensions and specifications are subject to change without notice