CONNECTIONS





CONDITIONER



APPLICATIONS





RESIDENTIAL COMMERCIAL





PUMPING DISTANCE





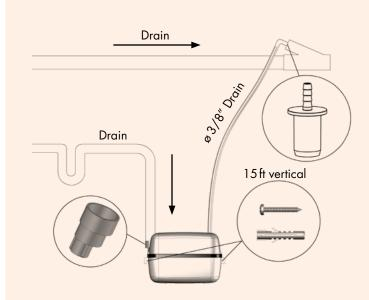
CONDENS Condensate Pump



Example of installation. Follow local plumbing codes for actual install.

The Sanicondens is a small pump used to pump condensate from condensing boilers, HVAC systems, water heater systems, etc. The Sanicondens will pump condensate waste up to 15 feet in height and/or 150 feet away from a soil stack.

- Discharges the condensate waste through a 3/8" vinyl tube. A non-return valve is included on the discharge connection provided with the system.
- The small, powerful pumping unit can be floor or wall mounted. It comes with provisions for already-towire connection to an external overflow switch that will shut down the appliance or alert the consumer in the event of overflow. It also includes all necessary hardware for ease of installation; 20 Ft of vinyl tubing, inlet adapter, discharge adapter.
- Discharges condensate from a condensing boiler or other condensate producing fixtures. The condensate will drain into the system via two 1" inlets located on top of the enclosure.



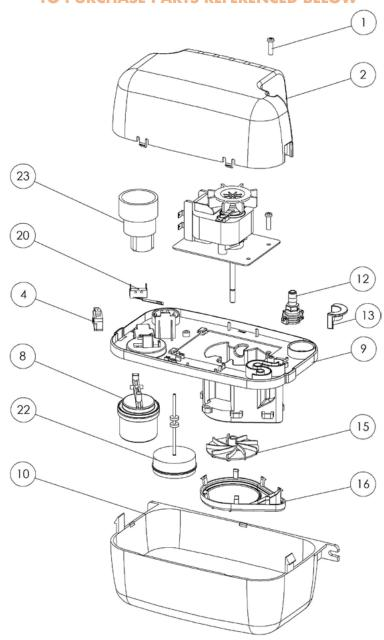
AN EASY SOLUTION TO PUMP CONDENSATE AWAY FROM CONDENSING **BOILERS AND AIR CONDITIONERS**

One of the most powerful and quiet condensate pumps on the market with features that no competitor can match.

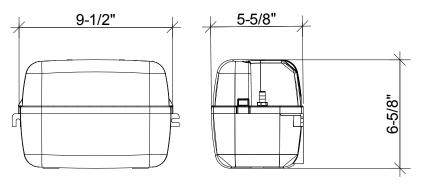
two-quart capacity condensate pump comes equipped with all the necessary hardware for easy installation. It can be installed on top of a flat surface or mounted on a wall.



PLEASE CALL US TOLL-FREE AT 800-571-8191 (US) / 800-363-5874 (CDN) TO PURCHASE PARTS REFERENCED BELOW



DIMENSIONAL DRAWINGS



TECHNICAL SPECIFICATIONS

Pump type:

Condensate Pump

Electrical:

120 V - 60 Hz / 1.5 Amps (Max)

Motor:

1/30 HP oil-filled thermally protected motor

Operating Temperature:

160°F Max

Power cord length:

60 inches

Noise level:

≤ 44 dBA (Lp) (measured at 3 ft.)

Discharge pipe diameter:

3/8"

Discharge rate at 15 ft:

30 GPH

Discharge rate at 3 ft:

86 GPH

Normal running time:

3-5 seconds (Short bursts)

Capacity:

0.5 gallons / 1.9 liters

Inlets:

1" (top)

Method of activation:

Float/microswitch

Weight:

7 lbs / 3.1 kg

Certifying agencies:

CSA (IPC, NSPC)

Connections:

Condensing boiler, HVAC systems, air conditioners

